

Contents

Unit		Vocabulary	Language	Song / Project	CLIL / Values
Hello!	p.8		Hello. I'm (name). What's your name?		
1 In the Jungle 1.1, 1.2, 1.3, 2.1, 2.2, 2.3, 3.1, 4.1	p.10	lion, elephant, parrot, boy, girl, banana, flower, bee, hippo	Hello. I'm (Cabu). I'm a (lion). I live in (the jungle). Look, (a banana / flowers).	Song: Look, an elephant and a bee. Project: Hello. I'm	Music: rhythm Art: drawing and colouring Science: animals
2 Colours (1) 1.1, 1.2, 1.3, 2.1, 2.2, 2.3, 3.1	p.14	yellow, blue, red, green	Look, it's (yellow). Is it yellow? Yes. / No.	Song: Look, a parrot!	Music: rhythm Art: drawing and colouring
Story Time 1 Playing	p.18	ball, dog (+ revision)	Hello. I'm sorry. Thank you. (+ revision)		Social Science: at the playground Values: play nicely
3 Numbers 1–10 1.1, 1.2, 1.3, 2.1, 2.2, 2.3, 2.4, 3.1, 4.1	p.20	three (bees)	Give me (five pencils), please. / Very good! How old are you? I'm Happy birthday!	Project : A Happy Birthday! card	Art: drawing and colouring Maths: numbers
My Progress 1	p.24	revision (+ self- evaluation)	revision (+ self-evaluation)		
4 In the Classroom 1.1, 1.2, 1.3, 2.1, 2.2, 2.3, 3.1, 4.1	p.26	teacher, chair, desk, book, door	Hello! I'm your teacher. Here's / There's your (desk).	Project: Our class	Art: drawing and colouring Social science: at school
Story Time 2 The Green Boy	p.30	alien, apple (+ revision)	Please. Go to your (desk). (+ revision)		Social Science: a t school Values: everyone is different
5 School Things 1.1, 1.2, 1.3, 2.1, 2.2, 2.3, 3.1, 4.1	p.32	bag, pencil, crayon, rubber	What is it? It's a (pen). Is it a (pen)? Yes. / No.	Song: What is it? Project: My Bag	Music: rhythm Art: drawing and colouring
6 Classroom Actions 1.1, 1.2, 1.3, 2.1, 2.2, 2.3, 3.1	p.36	sit down, stand up, clap, turn around	OK, good. up / down	Song: Stand up! Sit down!	Music: rhythm Art: drawing and colouring PE: actions
Story Time 3 Super Ant	p.40	fish, ant (+ revision)	Listen! now; Well done (girls)! (+ revision)		Social Science: at home Values: tidy up
My Progress 2	p.42	revision (+ self- evaluation)	revision (+ self-evaluation)		
7 Family 1.1, 1.2, 1.3, 2.1, 2.2, 2.3, 3.1, 4.1	p.44	mum, dad, brother, sister, me	This is (my brother) / (me).	Song: My family Project: My family	Music: rhythm Art: drawing and colouring Social Science: families
8 Toys 1.1, 1.2, 1.3, 2.1, 2.2, 2.3, 3.1, 4.1	p.48	train, plane, bike, guitar	I've got a (yellow) (train). My favourite toy is my (yellow) (plane).	Song: I've got a bike. Project: Our toys	Music: rhythm Art: drawing and colouring
9 Colours (2) 1.1, 1.2, 1.3, 2.1, 2.2, 2.3, 3.1	p.52	pink, black, orange, white, purple, brown, grey	Look! A (pink) (bird). My favourite colour is (black).	Song: Let's learn the colours today!	Music: rhythm Art: drawing and colouring
Story Time 4 At the Park	p.56	car, kite (+ revision)	Be careful!; new (+ revision)		Social Science: at the park Values: safety in the park



Competențe generale și specifice din programa școlară

- 1. Receptarea de mesaje orale simple
- 1.1. Oferirea unei reacții adecvate la o întrebare/instrucțiune scurtă și simplă rostită clar şi foarte rar, adresată cu atenție de către interlocutor
- 1.2. Recunoașterea localizării elementare (stânga, dreapta, aici, acolo) a unor obiecte din universul imediat, în mesaje articulate clar și rar
- 1.3. Manifestarea curiozității față de sesizarea semnificației globale a unor filme şi a unor cântece pentru copii în limba modernă respectivă
- 2. Exprimarea orală în situații de comunicare uzuală
- 2.1. Reproducerea unor cântece/poezii scurte și simple

- Formularea unor mesaje scurte de prezentare personală (hobby-uri, adresa), cu sprijin din partea interlocutorului
- 2.3. Participarea la jocuri de comunicare în care reproduce sau creează rime/mesaje scurte
- 2.4. Exprimarea unei cereri simple pentru a obține un obiect din universul imediat
- 3. Receptarea de mesaje scrise simple
- 3.1. Manifestarea curiozității pentru decodarea unor mesaje scrise simple și scurte din universul imediat
- 4. Redactarea de mesaje scrise simple în situații de comunicare uzuală
- 4.1. Participarea la proiecte de grup/la nivelul clasei în care elaborează cu sprijin scurte mesaje scrise







1 Listen and point. Then say. □











2 Look and listen. •)










Listen again and say. •))



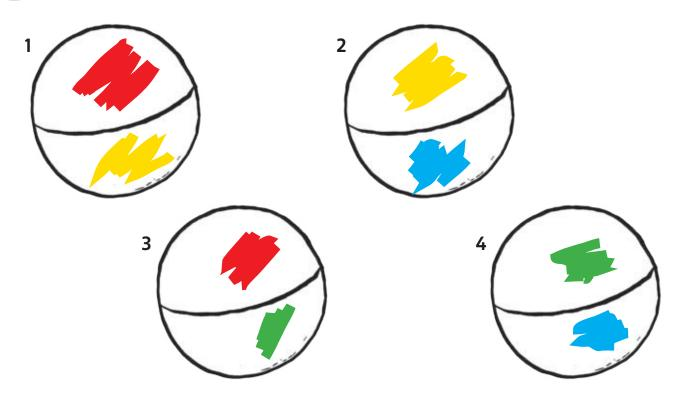


Point and say.







Colour and say.



Lesson 2: It's (red) and (yellow).

Story Time 1









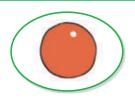


Listen and point. Then say. •)




Look and listen. □◁
















3

Act out.

My Progress 1









Listen and match. Then point and say. •) Five yellow bananas.











a



b



C




d





e





Look and count. Then match and say.





My English

Choose and circle.



Very good!



Good!



OK.

Story Time 3

per Ang











Listen and point. Then say. •)





Look and listen. □◁













Ah, yes. The fish. The fish! 1, 2, 3, 4, 1, 2, 3, 4.





Act out.




Listen and point. Then say.



2 Look and listen. •)











GUITAR

🔼 Listen again and say. 🕠

4 Listen and circle. •)




Point and say.




6

Listen and point. Then sing. •)

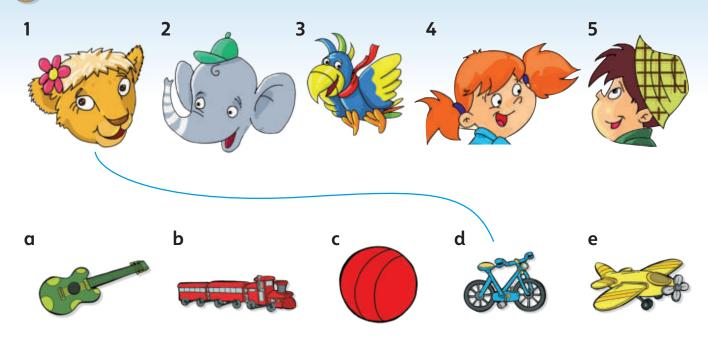




Listen and colour. •)



8 Listen and match. •)



Your project! Draw and make. Then say.

Look.This is my (ball). My favourite toy is my (train).

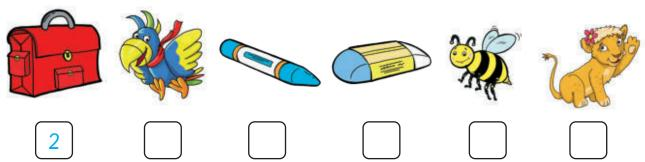





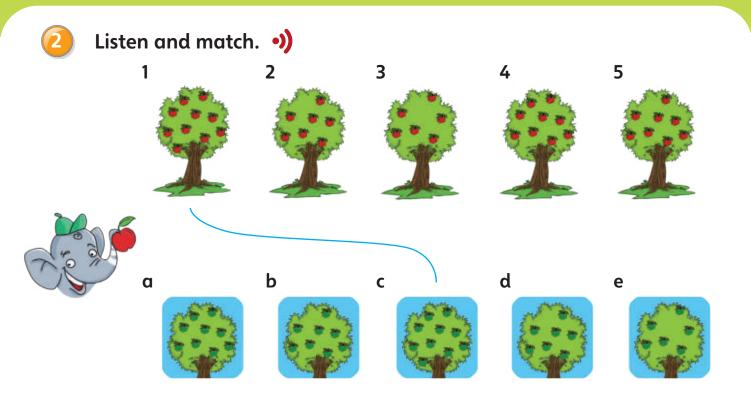
Progress 1 Units 1–6 TEST



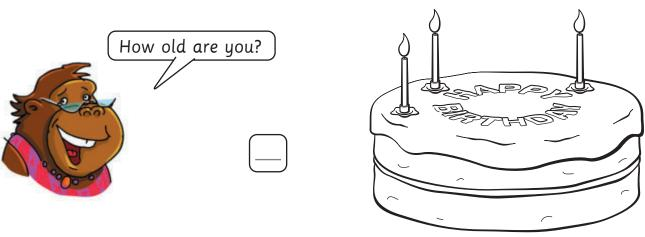
Find, count and write.







Write and draw. Then colour.



Your English

Choose and circle.



Very good!



Good!



OK.

Merry Christmosy

Listen and point. Then say. •)








PRESENT

FATHER CHRISTMAS

STOCKING

🔼 Look and listen. 🕠



- Listen again and say. •)
- 6 Sing. •)

Merry Christmas, Merry Christmas!
Look at the presents and the tree.
Merry Christmas, Merry Christmas!
Here's your present, with love from me!
Merry Christmas, Merry Christmas!
Open your stocking, look and see!
Thank you! Thank you! Thank you!
Merry Christmas!



Draw a Christmas card.



Myalphabet

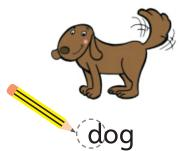


Look and listen. Then repeat. □



e

f



T



egg

fish

Match and draw. Then colour.

d


e


f

F

D

E







Chant. •)

ABCDEFGHIJKLMNOPQRSTUVWXYZ abcdefghijklmnopqrstuvwxyz

My Picture Dictionary

1 In the Jungle











lion elephant parrot boy girl









banana Hower bee hippo

2 Colours (1)



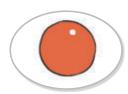






yellow blue red green

Story Time 1





ball dog

Numbers 1–10











one two three four five